

Social Determinants of Health in South Carolina

Joshua Sellner, PhD, MSPH























Social Determinants of Health

"Social determinants of health (SDOH) are the nonmedical factors that influence health outcomes. They are the conditions in which people are born, grow, work, live, and age, and the wider set of forces and systems shaping the conditions of daily life."

The conditions in the environments where people are born, live, learn, work, play, worship, and age that affect a wide range of health, functioning, and quality-of-life outcomes and risks.

Social Determinants of Health







Economic Stability

Goal: Help people earn steady incomes that allow them to meet their health needs.

- Employment
- Food Security
- Housing Instability
- Poverty





South Carolina Department of Health and Environmental Control Healthy People. Healthy Communities.

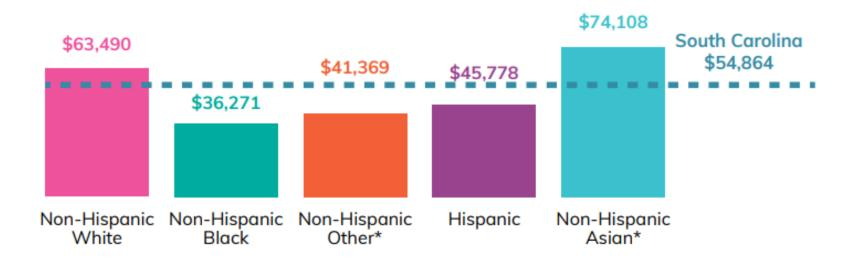
Economic Stability

Median Household Income, by Race and Ethnicity

Dollars

Source: US Census ACS, 2016-2020.

Note: 5 year estimates. Median income is for past month. *Estimated with high margin of error.

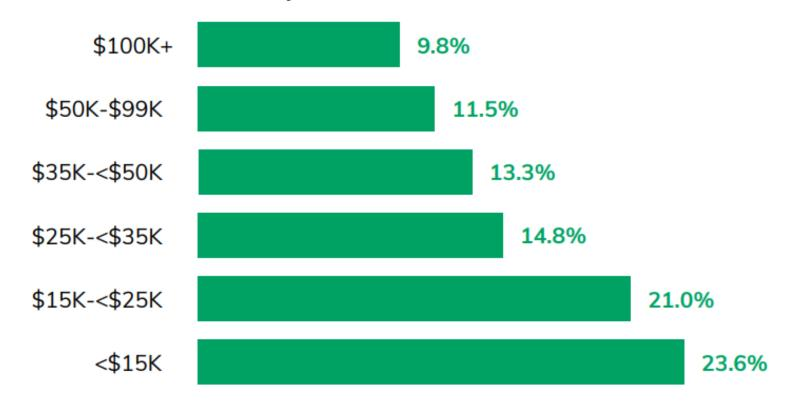






Economic Stability

Adults with Diabetes, by Income



Sources: SC DHEC BRFSS, 2021. Notes: Age-adjusted



Education Access and Quality

Goal: Increase educational opportunities and help children and adolescents do well in school.

- Early Childhood Development and Education
- Enrollment in Higher Education
- Housing Instability
- Poverty







Education Access and Quality

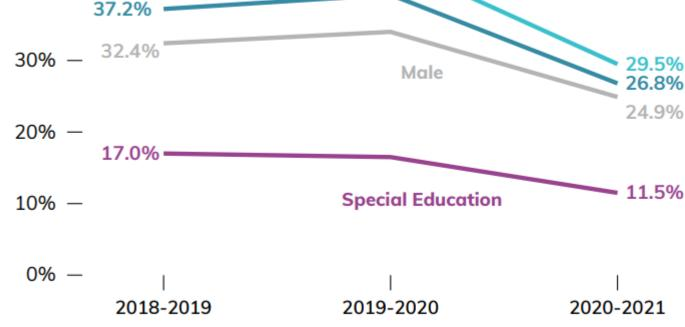
50% —

Students Demonstrating Readiness, Overall and by Selected Characteristics Percent

Female South Carolina 37.2% 32.4% Male

Source: SC Department of Education, Kindergarten Readiness Assessment (KRA).

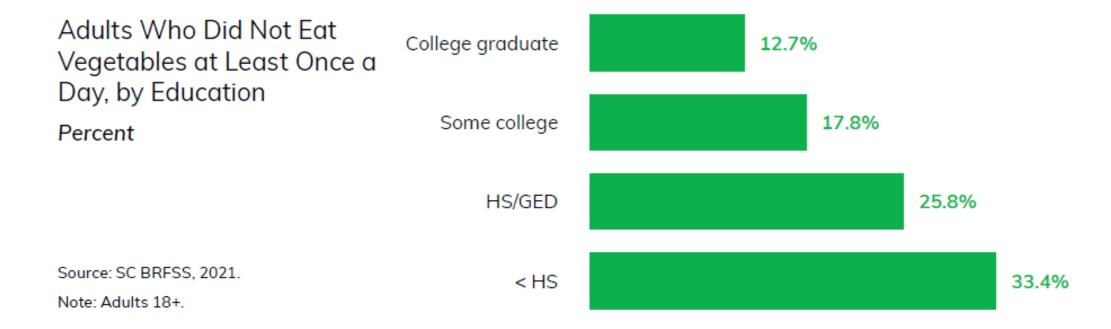
Special education means specially designed instruction to meet the unique needs of a child with a disability.







Education Access and Quality





Health Care Access and Quality

Goal: Increase access to comprehensive, high-quality health care services.

- Access to Health Services
- Access to Primary Care
- Health Literacy

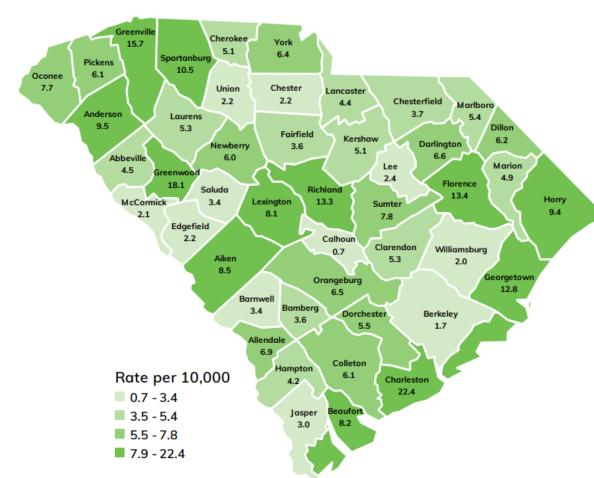




South Carolina Department of Health and Environmental Control Healthy People. Healthy Communities.

Health Care Access and Quality

Primary Care Physicians, by County Rate per 10,000 population



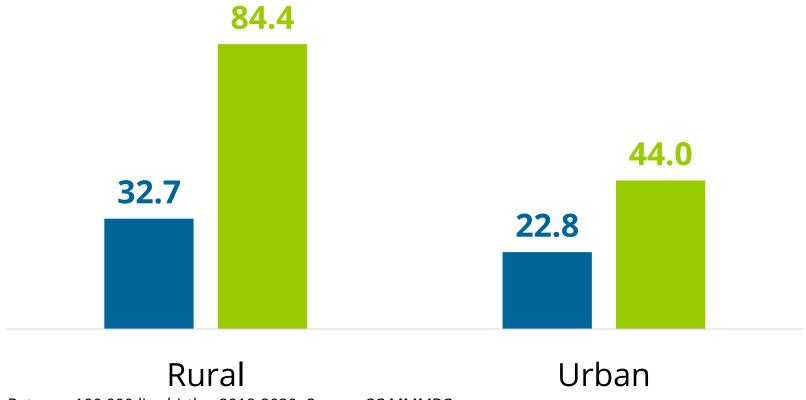
Source: SC Office of Health care Workforce Health Professionals Data Book, 2021.





Pregnancy-Related Mortality Rate

Children Living in Supportive Neighborhoods



Rate per 100,000 live births; 2018-2020; Source: SC MMMRC



Neighborhood and Build Environment

Goal: Create neighborhoods and environments that promote health and safety.

- Crime and Violence
- Environmental Conditions
- Quality of Housing
- Access to Foods that Support Healthy Dietary Patterns





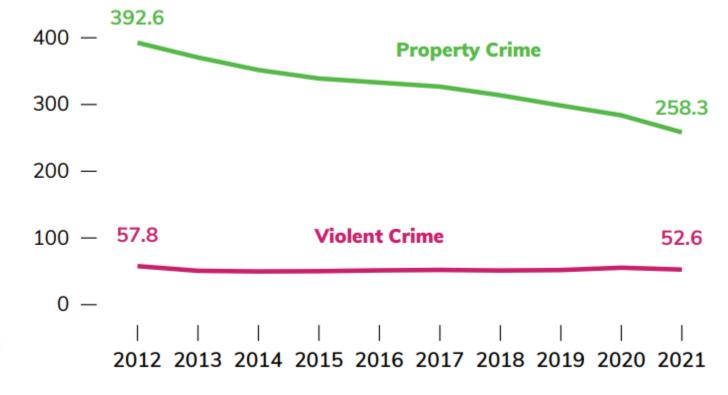


Neighborhood and Build Environment

Crime in South Carolina Rate per 10,000 population

Source: SC SLED, Crime in South Carolina Book, 2021.

Note: Property crime includes breaking and entering, motor vehicle theft, larceny, and arson. Violent crime includes murder, sexual battery, robbery, and aggravated assault.







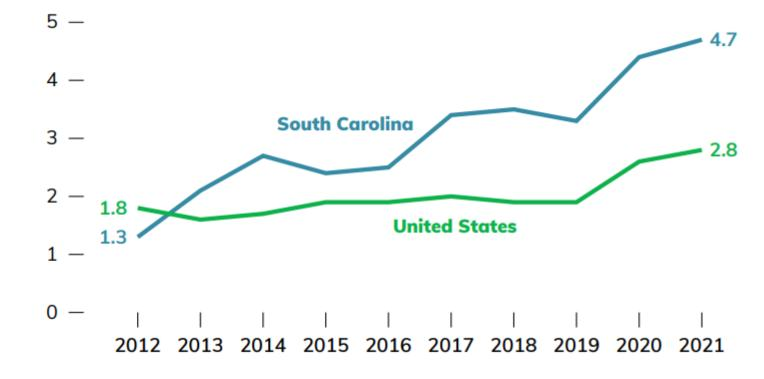
Neighborhood and Build Environment

Homicide in Children Aged 1-17

Rate per 100,000 population

Source: SC DHEC Vital Statistics.; US data from CDC NCHS.

Note: Population for year 2021 based on single-race estimates and for years prior based on bridge-race estimates.





Social and Community Context

Goal: Increase social and community support.

- Civic Participation
- Discrimination
- Incarceration
- Social Cohesion

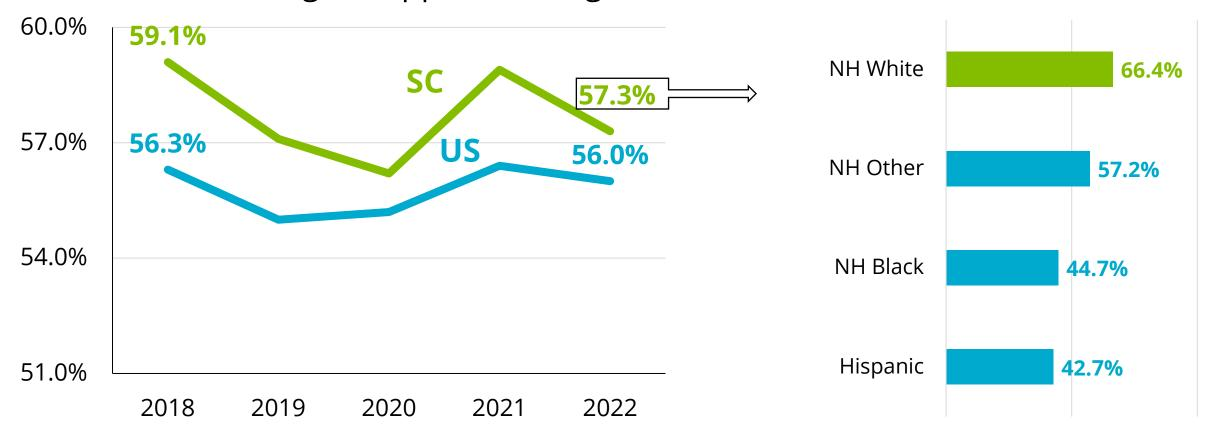






Social and Community Context

Children Living in Supportive Neighborhoods



Source: National Survey of Children's Health; 2018- 2022 using 2-year estimates



Summary

- SDOH can account for between 30-55% of health outcomes.
- SDOH contribute to health disparities.
- Focus on Upstream Factors and partnerships

Social Determinants of Health



Data Walks



What is a data walk?



INTERACTIVE DATA
SHARING EXPERIENCE
BETWEEN COMMUNITY
LEADERS, OR IN THIS
CASE STUDENTS, AND
DATA EXPERTS



EXPERIENCE PROVIDES
TOOLS TO EMPOWER
AUDIENCE TO MAKE
DATA-DRIVEN
DECISIONS FOR THE
BETTERMENT OF THE
PUBLIC'S HEALTH



THE DATA WALK DIVIDES
THE AUDIENCE INTO SMALL
GROUPS WHERE THEY
ROTATE AROUND DATA
STATIONS, SPENDING TIME
WITH THE DATA EXPERT



AFTER A FACILITATED
DISCUSSION, THE
AUDIENCE VOTES ON
WHAT SHOULD BE THE
LEADING HEALTH
PRIORITY AREAS FOR
THE NEXT 3-5 YEARS



Who Attends a Data Walk?













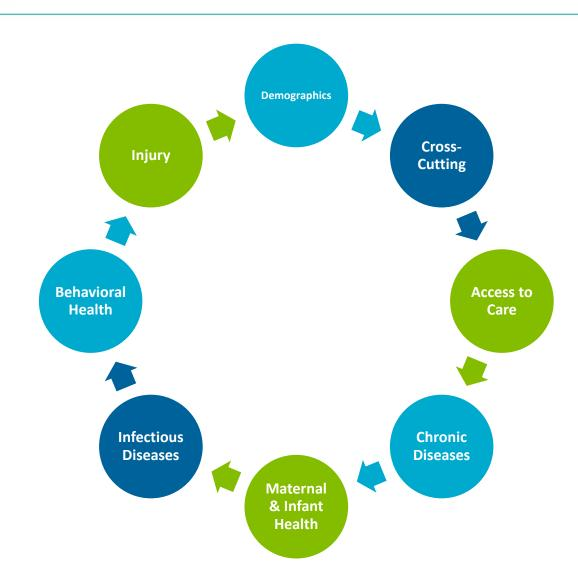






South Carolina Department of Health and Environmental Control Healthy People. Healthy Communities.

Data Walk Structure



















Contact Us

Joshua Sellner, MSPH, PhD Sellneje@dhec.sc.gov

Stay Connected





























